2025 Hardware Dealer Guide

Q3 Focus

- Top Selling Ranges
- Laundry Transitions
- Core & Expanded Hardware Price sheet models



Whirlpool Corporation has been building appliances for **over one hundred years**. <u>It's what we do.</u>





80%

of the products we sell in America are manufactured in America







NEW Whirlpool Hardware Dealer Site

As a Whirlpool dealer, staying informed and up-todate on the latest products, services, and innovations is key to maximizing your success. By learning more about Whirlpool's evolving product lines, exclusive dealer programs, and enhanced customer support strategies, you can better meet customer needs and stay competitive in the market.

The new Whirlpool Hardware Dealer Tools and Resource Pages site contains all the information and resources needed to be a successful Whirlpool Dealer.

Send an email to <u>whirlpool@saleslinkco.com</u> to get the link and password to the new resource pages

Core back stock inventory advantages Whirlpool MAYTAC · Cater to duress purchase customers Helps compete with online special-order purchases Better margin opportunities with core hardware items which in most cases are duress items Top Duress Models 66 6 00 16 00 WTW4957PV WRT318FZDW- WI 18 cu.ft. Top Mount Glass Shelves, Flex Bi WRT318FZDM-Stainless WRT318FZDB - Black Already a Whirlpool Dealer? Here's What's Next! licity and strength of one trusted vendor with three r Amana, Whirlpool, and Maytag. This powerful trio provides a wide range of appliances designed to novations is key to maximizing your success. By learning more about Whirlpool's evolving p nes, exclusive dealer programs, and enhanced customer support strategies, you can better meet customer needs and stay competitive in the market Access to training opportunities, promotional tools, and insider updates allows you to leverage vledge on energy-efficient appliances, new technology, or best sales practices, contir arning ensures that you provide top-tier service and maintain your edge in the appliance indus Quarterly Quarterly Hardware Hardware Co-Hardware Hardware Price Operations Op Program Information **Dealer Guide** Sheet Guide **Quarterly New** Floor Model **Kitchen Suite** Learn Whirlpool Marketing Refresh Program Assets Program AMANA 1 Vendor Whirlpool 3 National Appliance Brands **MAYTAG**^{*} Equals Instant Appliance Destination

Everything You Need to Sell Whirlpool All In One Place!

Q: How you determine what to display/stock on your appliance floor? A: Based on display space, use the quarterly hardware price sheet as your guide.

Core Hardware Assortment

Minimum floor display for dealer to be instantly recognized as a destination for appliances

Expanded Hardware Models

Where space permits, increase floor models to display step up models within each category

Full Hardware Price Sheet


Work to "sell to"/stock these models to realize best margin opportunities

ARDW	ARE CHA	ANNEL PRICE SHEET 2025 Q2: 4/1/25 - 6/30/25		Whir	
e Destination Mode	is .	Expanded Hardware Sell To models			
BRAND	MODEL	DESCRIPTION	Q2 MAP	Q2 HARDWARE PRICE	
INDRY					
	Value				
Amana	NTW4519JW	3.8 Cu. Ft. Large Capacity Top Load Washer with High-Efficiency Agitator, White	\$649	\$390	
Amana	NED4655EW	6.5 Cu. Ft. Electric Dryer with Wrinkle Prevent Option, White	\$629	\$390	
Amana	NGD4655EW	6.5 Cu. Ft. Gas Dryer with Wrinkle Prevent Option, White	\$749	\$470	
	Good	\$529- \$675 Suggested Retail Range			
Whirlpool	WTW4957PW	3.8–3.9 Cu. Ft. Whirlpool®Top Load Washer with Removable Agitator, White	\$749	\$440	
Whirlpool	WED4950HW	7.0 Cu. Ft. Top Load Electric Dryer with AutoDry ™ Drying System, White	\$749	\$440	
Whirlpool	WGD4950HW	7.0 Cu. Ft. Top Load Gas Dryer with AutoDry™ Drying System, White	\$849		
	M/W4005SW	A A so A too b colored as contracte days (Barack color, days (Balanc color)	\$588	\$440	
Maytag	MVW4005SW MED4005SW	3.8 cu ft top load washer, soak cycle, deep fill wash option, deep fill rinse option 7.0 cu ft elctric driver, auto dry, wrinkle prevent, hamper door	8588	\$440	
Maytag	Better	7.0 cult eldirc dryer, auto dry, winkie prevent, namper door \$675- \$799 Suggested Retail Range	5506	\$440	
	MVW4505MW	4.5 Cu. Ft. Top Load Washer with Deep Fill. White (Replaces model MVWC465HW)	\$799	\$455	
Maytag Maytag	MED4500MW	 S. Cu. Ft. Top Load Washer with Deep Fill, White (Replaces model MVWC400HW) O. Cu. Ft. Front Load Electric Winkle Prevent Drver. White (Replaces model MEDC465HW) 	\$799	\$455	
Maytag	MGD4500MW	7.0 Cu. Ft. Top Load Gas Wrinkle Prevent Dryer, Write 7.0 Cu. Ft. Top Load Gas Wrinkle Prevent Dryer, White	\$/99	\$635	
maylog	mourseemen	1.0 curr. Tup cues cas mineer retentorye, mine	4000	4000	
Whirloool	WTW5020SW	4.6 Cu. Ft. Top Load Impeller Washer with Built-in Faucet, Slow close glass lid, White (Replacement for WTW5010LW OTS February)	\$799	\$455	
Whirloool	WTW5025SW	4.5 Cu. Ft. Too Load Aditator Washer with Built-In Faucet. Slow close class lid. White (Replacement for WTW5015LW.OTS February)	\$799	\$455	
Whirlpool	WED5010LW	7.0 Cu. Fl. Top Load Electric Moisture Sensing Dryer, White	\$849	\$455	
Whirlpool	WGD5010LW	7.0 Cu. Ft. Top Load Gas Moisture Sensing Dryer, White	\$949	\$535	
	Best	\$799 - \$829 Suggested Retail Range			
Whirlpool	WTW5057LW	4.7-4.8 Cu. Ft. Top Load Washer with 2 in 1 Removable Agitator, White (Can pair with WED5010LW dryer for lower pair price point as consoles match)	\$899	\$500	
Whirlpool	WED5050LW	7.0 Cu. Ft. Top Load Electric Molisture Sensing Dryer with Steam, White	\$899	\$500	
Whirlpool	WGD5050LW	7.0 Cu. Ft. Top Load Gas Moisture Sensing Dryer with Steam, White	\$999	\$580	

Quarterly Hardware Price Sheet

WFES3330RS - 30 inch Electric range with Steam Clean

WFES3530RS - 30 inch Electric Range with Self-Clean Cycle







2 FlexHeat dual radiant burners

6" inner ring and 9" expandable outer ring

Keep Warm Setting Keep dishes warm until your family is ready to eat

Built –in Baking Sensor Helps with even baking by managing oven temperatures

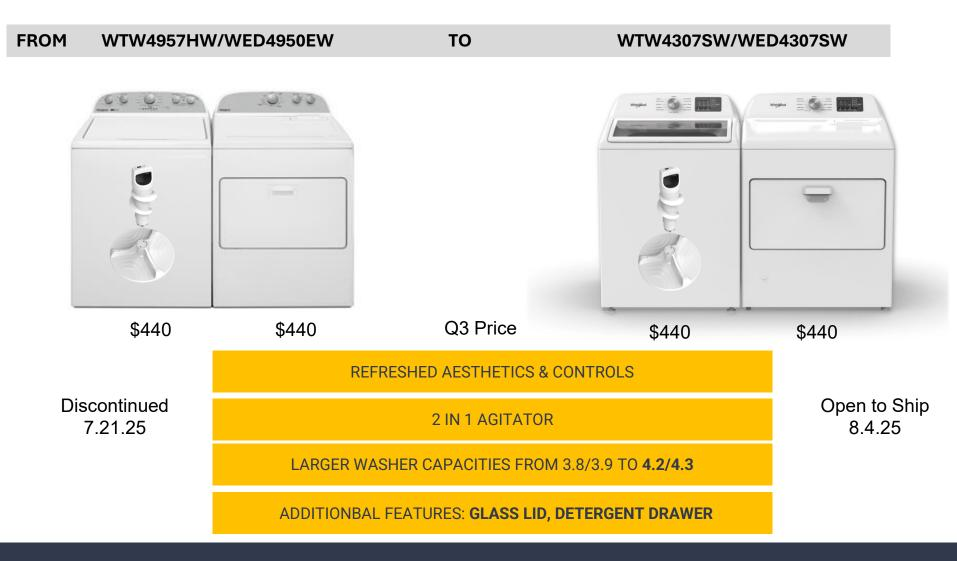
No Preheat Mode

Place food in oven and start baking. Oven will adjust the cook time for frozen pizzas and more.

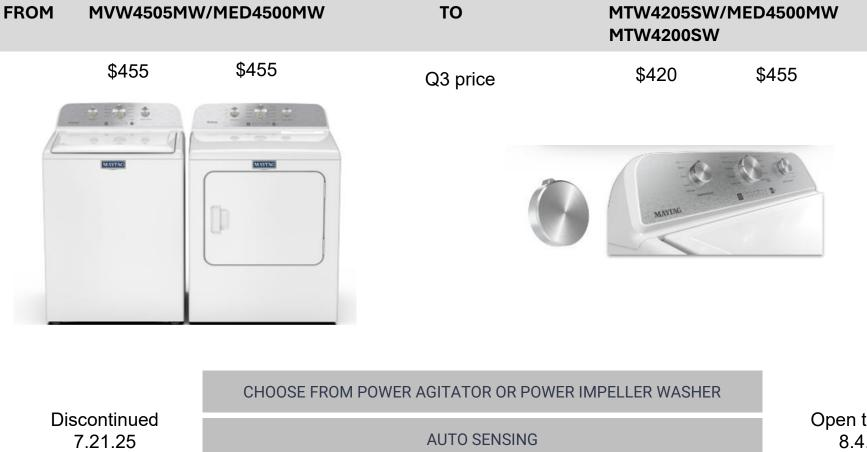
Click here for No Preheat Mode Video

Top Selling Freestanding Ranges





Refreshing the Aesthetics in the Opening Price Point 2 in 1 agitator



DEEP FILL OPTION

QUICK WASH CYCLE

Open to Ship 8.4.25

New Opening Price Point Maytag Laundry



Core Hardware Assortment

Minimum Floor Display for dealer to be recognized as a destination for appliances





WFES3330RS \$598

5.3 cu.ft. Steam Clean No Preheat Mode 2 Flex Heat Dual Elements **Built In Baking Sensor Fingerprint Resistant Stainless**

Click below:

Freestanding

Electric Ranges

3 Series



MER4800PZ \$619

5.3 cu.ft. Steam Clean **5 Elements Dual-Choice Element Fingerprint Resistant Stainless**





MFES6030RZ \$700

5.3 cu.ft. No Preheat Air Fry **Griddle Zone** Self Clean Air Powered Convection



MFES8030RZ \$800

5.3 cu.ft. Grill Mode Reversible Gast Iron Grill/Griddle No Preheat Air Fry **Smart Appliance Power Preheat** Steam Clean & Self Clean Air Broil/Bake/Roast/Reheat





6.7 cu.ft. Self & Steam Clean **Frozen Bake True Convection Temperature Sensor Rapid Preheat**



MAYTAG **MET8800FZ** \$1,250 6.7 cu.ft. **True Convection** Sekf Ckeab

Power Preheat Power Element Auto Convect Conversion

Expanded Hardware Models

Where space permits, increase floor models to display step up models within each category



WTW6157PB/WED6157PB 5.2-5.3 cu.ft. Washer 2 in 1 Removable Agitator 7.0 cu.ft Electric Dryer with Moisture Sensor





MVW5630HW/MED5630HW 4.5 cu.ft. Front Load Washer 7.4 cu.ft Front Load Electric Dryer



MVWP586GW/MEDP586KW 3.5 cu.ft. Commercial Top Load Washer w/ Agitator 7.4 cu.ft Commercial Grade Electric Dryer

5 Year Parts & Labor Warranty



MDB4949SKZ Dual Power Filtration PowerBlast Cycle Heated Dry Full Stainless Tub 10 yr Limited Warranty



Heated Dry Full Stainless Tub **3rd level rack with wash zone** Premium ball-bearing rack glides

1		
		10.00
		1100
		1200
	\$432	

WDT540HAMZ Dark Grey Plastic Dub Stainless Steel Interior Door Top Controls Towel Bar Handle



WDT750SAKV Soil Sensors Third Rack Soak and Clean Cycle Black Stainless

Expanded Hardware Models

Where space permits, increase floor models to display step up models within each category

Т	30-14° W	wine	Water	0 0
60-3/4° H	294910			

	MZF34X16DW	WRB322DMBM	WRS325SDHZ	MRFF4236RZ	WRFF3336SZ	MFI2570FEZ
	\$730	\$1,250	\$1,050	\$1,400	\$1,650	\$1,700
Capacity	22 cu.ft.	22 cu.ft., 33"W	25 cu.ft., 36" W	25 cu.ft., 36"W	31 cu.ft., 36"W	25 cu.ft., 36"W
Style	UPRIGHT FREEZER	Bottom Mount	Side by Side	French Door Bottom Freezer	French Door Bottom Freezer	French Door Bottom Freezer
Features	10 year Limited Warranty on Compressor	Optional Icemaker Sold Separately	External Ice & Water	Interior Water Dispenser Factory Installed Icemaker	Interior Water Dispenser 7 lb ice storage	External Ice & Water
	Frost Free	Glass Shelves	Frameless Glass Shelves	Spillproof Glass Shelves	Spillproof Glass Shelves	PowerCold Feature
	Fast freeze option	Deli Drawer	Tap Touch Controls	10 Year Limited Part Warranty on the Compressor	Pizza pocket	10 Year Limited Part Warranty on the Compressor

Expanded Hardware Models

Where space permits, increase floor models to display step up models within each category